

Table of Contents

JQueryCorner.....	1
Usage.....	1
JavaScript API.....	1
Foswiki integration.....	1
Examples.....	1
1. Lorem ipsum dolor sit amet.....	1
2. Lorem ipsum dolor sit amet.....	1
3. Lorem ipsum dolor sit amet.....	1
4. Lorem ipsum dolor sit amet.....	2

JQueryCorner

Homepage: <http://jquery.malsup.com/corner>

Author(s): Dave Methvin, Mike Alsup

Version: 2.02

This plugin adds cross-browser support for rounded corners. For modern browsers the appropriate css attributes are used while there is a fallback strategy for others.

Usage

JavaScript API

The javascript API: `corner()` takes a single string argument:

```
$('#myDiv').corner("effect corners width");
```

with

- effect: name of the effect to apply, such as round, bevel, notch, bite, etc (default is round).
- corners: one or more of: top, bottom, tr, tl, br, or bl. by default, all four corners are adorned.
- width: width of the effect; in the case of rounded corners this is the radius. specify this value using the px suffix such as 10px

Any element using the `jqCorner` class will be rounded. Options are extracted from the `data-corner` attribute of the markup.

Foswiki integration

Add the **jqCorner** class to elements that should be rounded. Additional parameter are provided via the `data-corner` attribute of an HTML element. (Note, that this differs from other plugins where parameters are provided inside the `class` attribute using JQueryMetadata.)

Examples

1. Lorem ipsum dolor sit amet

Consectetur adipiscing elit. Nulla dui turpis, convallis eget, lacinia id, vulputate ut, ipsum. Donec sed sem. Ut tempus. Nunc egestas consectetur augue. Sed a nibh. Duis rutrum nibh. Sed in orci at arcu molestie ultrices. Quisque a lectus. In mollis, nulla id rutrum tincidunt,

2. Lorem ipsum dolor sit amet

Consectetur adipiscing elit. Nulla dui turpis, convallis eget, lacinia id, vulputate ut, ipsum. Donec sed sem. Ut tempus. Nunc egestas consectetur augue. Sed a nibh. Duis rutrum nibh. Sed in orci at arcu molestie ultrices. Quisque a lectus. In mollis, nulla id rutrum tincidunt,

3. Lorem ipsum dolor sit amet







Consectetur adipiscing elit. Nulla dui turpis, convallis eget, lacinia id, vulputate ut, ipsum. Donec sed sem. Ut tempus. Nunc egestas consectetur augue. Sed a nibh. Duis rutrum nibh. Sed in orci at arcu molestie

ultrices. Quisque a lectus. In mollis, nulla id rutrum tincidunt,

4. Lorem ipsum dolor sit amet

Consectetuer adipiscing elit. Nulla dui turpis, convallis eget, lacinia id, vulputate ut, ipsum. Donec sed sem. Ut tempus. Nunc egestas consectetuer augue. Sed a nibh. Duis rutrum nibh. Sed in orci at arcu molestie ultrices. Quisque a lectus. In mollis, nulla id rutrum tincidunt,

Edit | Attach | Print version | History: %REVISIONS% | Backlinks | Raw View | More topic actions
Topic revision: r2 - 08 Feb 2010 - 17:30:58 - ProjectContributor

-  System
- Log In
- **Toolbox**
 -  Users
 -  Groups
 -  Index
 -  Search
 -  Changes
 -  Notifications
 -  RSS Feed
 -  Statistics
 -  Preferences
- **User Reference**
 - BeginnersStartHere
 - TextFormattingRules
 - Macros
 - FormattedSearch
 - QuerySearch
 - DocumentGraphics
 - SkinBrowser
 - InstalledPlugins
- **Admin Maintenance**
 - Reference Manual
 - AdminToolsCategory
 - InterWikis
 - ManagingWebs
 - SiteTools
 - DefaultPreferences
 - WebPreferences
- **Categories**
 - Admin Documentation
 - Admin Tools
 - Developer Doc
 - User Documentation
 - User Tools
- **Webs**

- ☐ Public
- ☐ System

•
•



Copyright © by the contributing authors. All material on this site is the property of the contributing authors.

Ideas, requests, problems regarding Wiki? Send feedback