

Table of Contents

JQueryForm.....	1
Examples.....	1

JQueryForm

Homepage: <http://malsup.com/jquery/form>

Author(s): M. Alsup

Version: 2.25











The jQuery Form Plugin allows you to easily and unobtrusively upgrade HTML forms to use AJAX. The main methods, `ajaxForm` and `ajaxSubmit`, gather information from the form element to determine how to manage the submit process. Both of these methods support numerous options which allows you to have full control over how the data is submitted. Submitting a form with AJAX doesn't get any easier than this!

Examples

todo

[Edit](#) | [Attach](#) | [Print version](#) | [History: %REVISIONS%](#) | [Backlinks](#) | [Raw View](#) | [More topic actions](#)

Topic revision: r2 - 16 Nov 2009 - 16:21:16 - ProjectContributor

-  System
- Log In
- **Toolbox**
 -  Users
 -  Groups
 -  Index
 -  Search
 -  Changes
 -  Notifications
 -  RSS Feed
 -  Statistics
 -  Preferences
- **User Reference**
 - [BeginnersStartHere](#)
 - [TextFormattingRules](#)
 - [Macros](#)
 - [FormattedSearch](#)
 - [QuerySearch](#)
 - [DocumentGraphics](#)
 - [SkinBrowser](#)
 - [InstalledPlugins](#)
- **Admin Maintenance**
 - [Reference Manual](#)
 - [AdminToolsCategory](#)
 - [InterWikis](#)
 - [ManagingWebs](#)
 - [SiteTools](#)
 - [DefaultPreferences](#)
 - [WebPreferences](#)

- **Categories**

- Admin Documentation
- Admin Tools
- Developer Doc
- User Documentation
- User Tools

- **Webs**

- ☐ Public
- ☐ System

-
-



Copyright © by the contributing authors. All material on this site is the property of the contributing authors.

Ideas, requests, problems regarding Wiki? Send feedback