

# Table of Contents

<b>RenderPlugin.....</b>	<b>1</b>
Description.....	1
Syntax.....	1
Usage.....	1
Examples.....	2
Fetching a message.....	2
Previewing TML.....	2
Installation Instructions.....	2
Plugin Info.....	2

# RenderPlugin

Render WikiApplications asynchronously

## Description



Powered by  
WikiRing Consultants

This plugin implements three simple REST handlers to get content from Foswiki. For example, these can be used to easily replace a server-side `INCLUDE` with a functional equivalent using an ajax call to one of these REST handlers.

This comes in handy to asynchronously load content in a tabbed interface, loading subsequent content for a treeview, a menu widget, or tooltips.

You may also use it to just render a snippet of TopicMarkup on the server and return a HTML preview back to the browser.

The REST handlers of this plugin have been designed to be rather generic. So, besides some very basic parameter checking, most error handling is up to the callback analysing the return value of the REST handler. The main purpose is best described as being an intermediate transport device.

Compare this to other plugins that implement more specific REST handlers. As such, they are rather tailored to one specific service and thus will be dealing with error cases on the server side in much more detail.

The advantage of using this plugin's REST handler is that you don't have to implement service backends using perl. Instead, you can write TopicFunctions that contain the WikiApplication to be executed when it is called by an appropriate ajax request. This basically is the client side equivalent of a parametrized `INCLUDE`, as it is used on server side WikiApplications (see examples below).

## Syntax

The available REST handlers are:

Handler	Parameters	Description
expand	text	expands common variables in the submitted text fragment
render	text	same as expand but also renders TopicMarkup converting it to HTML
template	name, expand, render	this handler loads the template name and expands the macro given in expand; the render flag indicates whether the result is to be rendered in addition to common tags being interpreted
tag	name, param, <named-params>*, render	this is a convenience function to expand one specific variable instead of having to build up a snippet of code that you want to expand or render; The param parameter specifies the default parameters to this tag; the named-params are additional named parameters; the render flag indicates if the result is to be expanded only or if it should be rendered into HTML; default is off, that is only expand common tags but don't interpret TopicMarkup

## Usage

The REST handlers are called like this:

```
%SCRIPTURLPATH{"rest"}/RenderPlugin/render?text=%ENCODE{"This is _very_ cool."}%

%SCRIPTURLPATH{"rest"}/RenderPlugin/tag?name=INCLUDE;param=Applications.RenderWebTagCloud;
```

(equivalent to a `%INCLUDE{"Applications.RenderWebTagCloud" search="screenshot"}%`)

This can be schedule using jQuery like this:

```
<div id="container"></div>

<script type="text/javascript">
$(function() {
    $("#container").load("<url-to-rest-handler->");
});
</script>
```

## Examples

### Fetching a message

```
%STARTSECTION{"message"}%
*Hello World!* :)
%ENDSECTION{"message"}%
```

### Previewing TML

Okay, your turn to create an example calling SEARCH.

## Installation Instructions

You do not need to install anything in the browser to use this extension. The following instructions are for the administrator who installs the extension on the server.

Open configure, and open the "Extensions" section. Use "Find More Extensions" to get a list of available extensions. Select "Install".

If you have any problems, or if the extension isn't available in `configure`, then you can still install manually from the command-line. See <http://foswiki.org/Support/ManuallyInstallingExtensions> for more help.

## Plugin Info

Plugin Author:	Michael Daum			
Copyright ©:	2006-2009, Michael Daum <a href="http://michaeldaumconsulting.com">http://michaeldaumconsulting.com</a>			
License:	GPL (GNU General Public License)			
Plugin Version:	3.0			
Change History:				
12 May 2009:	added <code>template</code> handler			
24 Apr 2009:	converted to foswiki plugin			
07 Jan 2009:	added upload rest handler; fixes for foswiki and FastCGIContrib			
11 Jul 2008:	initial version			
Dependencies:	<b>Name</b>	<b>Version</b>	<b>Description</b>	
	Foswiki::Plugins::JQueryPlugin	>=0.5	Optional.	










Plugin Home:	Foswiki:Extensions/RenderPlugin
Support:	Foswiki:Support/RenderPlugin

[Edit](#) | [Attach](#) | [Print version](#) | [History: %REVISIONS%](#) | [Backlinks](#) | [Raw View](#) | [More topic actions](#)  
 Topic revision: r3 - 16 Sep 2009 - 22:13:00 - AdminUser

- ☐ System

- [Log In](#)

- **Toolbox**

-  [Users](#)
-  [Groups](#)
-  [Index](#)
-  [Search](#)
-  [Changes](#)
-  [Notifications](#)
-  [RSS Feed](#)
-  [Statistics](#)
-  [Preferences](#)

- **User Reference**

- [BeginnersStartHere](#)
- [TextFormattingRules](#)
- [Macros](#)
- [FormattedSearch](#)
- [QuerySearch](#)
- [DocumentGraphics](#)
- [SkinBrowser](#)
- [InstalledPlugins](#)

- **Admin Maintenance**

- [Reference Manual](#)
- [AdminToolsCategory](#)
- [InterWikis](#)
- [ManagingWebs](#)
- [SiteTools](#)
- [DefaultPreferences](#)
- [WebPreferences](#)

- **Categories**

- [Admin Documentation](#)
- [Admin Tools](#)
- [Developer Doc](#)
- [User Documentation](#)
- [User Tools](#)

- **Webs**

- ☐ [Public](#)
- ☐ [System](#)

•  
•



Copyright © by the contributing authors. All material on this site is the property of the contributing authors.

Ideas, requests, problems regarding Wiki? [Send feedback](#)