

Table of Contents

| | |
|--|----------|
| Slide Show Plugin..... | 1 |
| Introduction..... | 1 |
| Syntax Rules..... | 1 |
| How to Create a Slideshow..... | 1 |
| How to Create Your own Slide Template..... | 1 |
| Example..... | 2 |
| Slide 1: Silly Sample Slideshow..... | 2 |
| Slide 2: Agenda..... | 2 |
| Slide 3: Silly Introduction..... | 2 |
| Comments..... | 2 |
| Slide 4: Silly Feature..... | 2 |
| Slide 5: Silly Conclusion..... | 2 |
| SlideShowPlugin Global Settings..... | 3 |
| Default Slide Template..... | 3 |
| Plugin Installation Instructions..... | 3 |
| Plugin Info..... | 4 |

Slide Show Plugin

This plugin converts a topic with headings into a slideshow.

Introduction

There is already a defacto standard for presentations, why this plugin? This plugin makes sense for organizations that do already have lots of content in Foswiki: It is easy to create a web based presentation that contains many links to related content. The plugin does not try to compete with the bells and whistles of the other presentation program, but the markup of Foswiki and other plugins like Foswiki:Extensions/ChartPlugin, Foswiki:Extensions/GaugePlugin, Foswiki:Extensions/SpreadSheetPlugin, Foswiki:Extensions/FoswikiDrawPlugin can be used to create appealing presentations.

Any topic with headings can be converted into a slideshow. Each slide starts with a "---++" heading. There are two modes to view a topic:

- Normal topic view mode: Headings and text is shown in the usual Foswiki rendering, representing the outline of the slideshow. This mode is useful to print handouts.
- Presentation mode: Each heading with text is shown as a slide; the format is based on a slide template. Navigation buttons are added to go to the "First", "Previous", and "Next" slide. Slide navigation is quick because it is done with anchor jumps to the same page.

You can start the presentation by clicking on the "Start presentation" button.

Syntax Rules

How to Create a Slideshow

- Start with %SLIDESHOWSTART%
 - ◆ Use the optional `template` parameter to specify your own slide template topic, e.g.
`%SLIDESHOWSTART{ template="MyOwnSlideTemplate" }%`
- Create the slides. Start each slide with a "---++" heading and add text like paragraphs, bullets, tables and images.
 - ◆ **Hint:** Make sure to keep each slide short enough so that you do not need to scroll to see all text of a slide during the presentation.
 - ◆ **Note:** You can use any heading level you like, but use the same for all slides.
- End your slideshow with %SLIDESHOWEND%

How to Create Your own Slide Template

To create your own template topic, copy the "Default Slide Template" section below into your own slide template topic and customize it to your needs. It can be activated as the default template in the plugin's `TEMPLATE` setting, or per slideshow with the `%SLIDESHOWSTART{ template="MyOwnSlideTemplate" }%` setting.

- Use an HTML table that defines a slide. For example, create one row for the slide title, another one for the slide text.
- These keywords can be used:

| Keyword | What it means▲ |
|----------------|---|
| %SLIDECOMMENT% | The comment of the slide (optional; appended to slide of missing) |
| %SLIDENUM% | The current slide number |
| %SLIDETITLE% | The heading of the slide |

| Keyword | What it means▲ |
|-----------------|--|
| %SLIDEMAX% | The last slide number |
| %SLIDENAVFIRST% | The navigation button for "First slide" |
| %SLIDENAVLAST% | The navigation button for "Last slide" |
| %SLIDENAVNEXT% | The navigation button for "Next slide" |
| %SLIDENAVPREV% | The navigation button for "Previous slide" |
| %SLIDENAV% | The navigation buttons for "First", "Previous", "Next" slide |
| %SLIDENAVALL% | The navigation buttons for "First", "Previous", "Next", "Last" slide |
| %SLIDETEXT% | The text of the slide |

- Only text between %STARTINCLUDE% and %STOPINCLUDE% is used for the template.

Example

This is a short example of a slideshow. You should see a "Start presentation" button if this plugin is installed:



Slide 1: Silly Sample Slideshow

By John Doe

London, 29 Sep 2007

Slide 2: Agenda

- Silly Introduction
- Silly Feature
- Silly Conclusion

Slide 3: Silly Introduction

- why foo bar
- blah blah

Comments

- This text is not shown in the slide if HIDECOMMENTS is set to on.

Slide 4: Silly Feature

- it's foo bar
- more foo bar

Slide 5: Silly Conclusion

- foo is bar
- bar is foo

This text is not part of the slideshow


SlideShowPlugin Global Settings

Plugin settings are stored as preference settings. To reference a plugin setting write %<plugin>_<setting>%, i.e. %SLIDESHOWPLUGIN_SHORTDESCRIPTION%

- One line description, is shown in the TextFormattingRules topic:
 - ◆ Set SHORTDESCRIPTION = Create web based presentations based on topics with headings.
- Debug plugin: (See output in data/debug.txt)
 - ◆ Set DEBUG = 0
- Default template for slides:
 - ◆ Set TEMPLATE = SlideShowPlugin
- Hide text starting with a ---+++ Comments heading:
 - ◆ Set HIDECOMMENTS = on

Default Slide Template

The part between the rulers defines the default format of a slide:

 %SLIDETITLE%

%SLIDENAVNEXT%

%SLIDETEXT%

%SLIDENAVALL%

Slide %SLIDENUM% of %SLIDEMAX%

COPYRIGHT © 2024 by the contributing authors

Plugin Installation Instructions

Note: You do not need to install anything on the browser to use this plugin. The following instructions are for the administrator who installs the plugin on the server where Foswiki is running.

- Download the ZIP file from the Plugin Home (see below)
- Unzip **SlideShowPlugin.zip** in your Foswiki installation directory. Content:

| File: | Description: |
|---|----------------------------|
| data/System/SlideShowPlugin.txt | Plugin topic |
| lib/Foswiki/Plugins/SlideShowPlugin.pm | Plugin Perl module |
| lib/Foswiki/Plugins/SlideShowPlugin/SlideShow.pm | Plugin Perl module |
| pub/System/*.gif | Various button image files |

- Run the configure script, and enable the plugin in the {Plugins} section.
- Test above example if the installation was successful.

Plugin Info

| | |
|-----------------|---|
| Copyright: | Copyright (C) 2006-2007 Peter Thoeny, peter@thoeny.org and TWiki Contributors; 2008 Foswiki Contributors |
| License: | GPL (GNU General Public License) |
| Plugin Version: | 16 Dec 2008 |
| Change History: | |
| 16 Dec 2008: | Foswiki version |
| 02 Aug 2008: | Fixed corruption of preview |
| 29 Sep 2007: | Added VarSLIDESHOWSTART and VarSLIDESHOWEND to have them listed in System.Macros |
| 12 Feb 2007: | fixed construction of view urls (TWiki:Main/MichaelDaum) |
| 19 Nov 2006: | 12011: Preserve URL parameters in slideshow (suggested by TWiki:Main/ThomasWeigert); changed logo in default template to T-logo; fixed warning errors introduced by 1.005 |
| 16 Mar 2005: | 1.005 Crawford Currie prepped for Dakar, and fixed multiple evaluation bug |
| 21 Nov 2004: | 1.004 Added support for %SLIDECOMMENT% template keyword (TWiki:Main/ArthurClemens); added benchmarks |
| 21 Mar 2004: | Internal change: Fixed unofficial function call |
| 14 Dec 2002: | Added %SLIDENAVALL% template keyword; added HIDECOMMENTS setting |
| 23 Nov 2002: | Added %SLIDENAVLAST% template keyword; using print Skin for presentation mode |
| 19 Nov 2002: | Added "Start presentation" and "End presentation" buttons; added %SLIDENAVFIRST%, %SLIDENAVPREV%, %SLIDENAVNEXT% template keywords |
| 17 Nov 2002: | Initial version |
| CPAN | none |
| Dependencies: | |
| Other | none |
| Dependencies: | |
| Perl Version: | 5.008 |
| Plugin Home: | http://foswiki.org/Extensions/SlideShowPlugin |
| Support: | http://foswiki.org/Support/SlideShowPlugin |










Related Topics: [DefaultPreferences](#), [SitePreferences](#), [Plugins](#)

Edit | Attach | Print version | History: [%REVISIONS%](#) | Backlinks | Raw View | More topic actions
 Topic revision: r1 - 02 Aug 2008 - 10:26:59 - ProjectContributor

- ☐ System

- Log In

- **Toolbox**

-  Users
-  Groups
-  Index
-  Search
-  Changes
-  Notifications
-  RSS Feed
-  Statistics
-  Preferences

- **User Reference**

- BeginnersStartHere
- TextFormattingRules
- Macros
- FormattedSearch
- QuerySearch
- DocumentGraphics
- SkinBrowser
- InstalledPlugins

- **Admin Maintenance**

- Reference Manual
- AdminToolsCategory
- InterWikis
- ManagingWebs
- SiteTools
- DefaultPreferences
- WebPreferences

- **Categories**

- Admin Documentation
- Admin Tools
- Developer Doc
- User Documentation
- User Tools

- **Webs**

- ☐ Public
- ☐ System

-
-



Copyright © by the contributing authors. All material on this site is the property of the contributing authors.

Ideas, requests, problems regarding Wiki? Send feedback