

Table of Contents

Re-parenting a topic.....	1
---------------------------	---

Re-parenting a topic

The breadcrumb displayed with a particular Foswiki topic is constructed with a topic's **Parent**. On the footer to each page there is a link called **More**. Within this page there is a topic action that will allow you to select a new parent for the page.










To re-parent a page:

1. Select a new topic from the list of topics to be the topic's parent
2. Click on the **Edit** button below the list of topics
3. Click on the **Save** button

You will notice that the breadcrumb will now reflect the new parent.

See More Tips...

Edit | Attach | Print version | History: %REVISIONS% | Backlinks | Raw View | More topic actions
Topic revision: r0 - 05 Feb 2005 - 03:03:33 - ProjectContributor

- ☐ System
- Log In
- **Toolbox**
 -  Users
 -  Groups
 -  Index
 -  Search
 -  Changes
 -  Notifications
 -  RSS Feed
 -  Statistics
 -  Preferences
- **User Reference**
 - BeginnersStartHere
 - TextFormattingRules
 - Macros
 - FormattedSearch
 - QuerySearch
 - DocumentGraphics
 - SkinBrowser
 - InstalledPlugins
- **Admin Maintenance**
 - Reference Manual
 - AdminToolsCategory
 - InterWikis
 - ManagingWebs
 - SiteTools
 - DefaultPreferences
 - WebPreferences

- **Categories**

- Admin Documentation
- Admin Tools
- Developer Doc
- User Documentation
- User Tools

- **Webs**

- ☐ Public
- ☐ System

-
-



Copyright © by the contributing authors. All material on this site is the property of the contributing authors.

Ideas, requests, problems regarding Wiki? Send feedback