

Table of Contents

VarEDITTABLE.....	1
EDITTABLE{ attributes } -- edit tables using edit fields and other input fields.....	1

VarEDITTABLE

You are here: Wiki >System Web>VarEDITTABLE (07 Oct 2007, ProjectContributor)EditAttach

EDITTABLE{ *attributes* } -- edit tables using edit fields and other input fields

- The %EDITTABLE{ }% macro is handled by the EditTablePlugin
- Syntax: %EDITTABLE{ *attributes* }%

- Supported attributes:

Attribute	Comment
header	Specify the header format of a new table like " *Food* *Drink* ". Useful to start a table with only a button
format	The format of one column when editing the table. A cell can be a text input field, or any of these edit field types: <ul style="list-style-type: none">• Text input field (1 line): text, <size>, <initial value> • Textarea input field: textarea, <rows>x<columns>, <initial value> • Drop down box: select, <size>, <option 1>, <option 2>, etc* * only one item can be selected• Radio buttons: radio, <size*>, <option 1>, <option 2>, etc * size indicates the number of buttons per line in edit mode• Checkboxes: checkbox, <size*>, <option 1>, <option 2>, etc * size indicates the number of checkboxes per line in edit mode• Fixed label: label, 0, <label text> • Row number: row, <offset> • Date: date, <size>, <initial value>, <DHTML date format> (see Date Field Type)
changerows	Rows can be added and removed if "on" Rows can be added but not removed if "add" Rows cannot be added or removed if "off"
quietsave	Quiet Save button is shown if "on", hidden if "off"
include	Other topic defining the EDITTABLE parameters. The first %EDITTABLE% in the topic is used. This is useful if you have many topics with the same table

Attribute	Comment
	format and you want to update the format in one place. Use <code>topic</code> or <code>web.topic</code> notation.
<code>helptopic</code>	Topic name containing help text shown below the table when editing a table. The <code>%STARTINCLUDE%</code> and <code>%STOPINCLUDE%</code> macros can be used in the topic to specify what is shown.
<code>headerislabel</code>	Table header cells are read-only (labels) if "on"; header cells can be edited if "off" or "0"
<code>editbutton</code>	Set edit button text, e.g. "Edit this table"; set button image with alt text, e.g. "Edit table, <code>%PUBURL%/%SYSTEMWEB%/DocumentGraphics/edittopic.gif</code> "; hide edit button at the end of the table with "hide" (Note: Button is automatically hidden if an edit button is present in a cell)
<code>buttonrow</code>	Set to <code>top</code> to put the edit buttons above the table.
<code>javascriptinterface</code>	Use javascript to directly move and delete row without page refresh. Enable with "on", disable with "off".

- **Example:**

```
%EDITTABLE{ format="| text, 20 | select, 1, one, two, three |"
changerows="on" }%
| *Name* | *Type* |
| Foo | two |
```

- **Related:** See `EditTablePlugin` for more details










Edit | Attach | Print version | History: `%REVISIONS%` | Backlinks | Raw View | More topic actions

Topic revision: r1 - 07 Oct 2007 - 10:04:39 - ProjectContributor

- ☐ System

- Log In

- **Toolbox**

-  Users
-  Groups
-  Index
-  Search
-  Changes
-  Notifications
-  RSS Feed
-  Statistics
-  Preferences

- **User Reference**

- `BeginnersStartHere`
- `TextFormattingRules`
- `Macros`
- `FormattedSearch`
- `QuerySearch`
- `DocumentGraphics`
- `SkinBrowser`
- `InstalledPlugins`

- **Admin Maintenance**

- Reference Manual
- AdminToolsCategory
- InterWikis
- ManagingWebs
- SiteTools
- DefaultPreferences
- WebPreferences

- **Categories**
- Admin Documentation
- Admin Tools
- Developer Doc
- User Documentation
- User Tools

- **Webs**
- ☐ Public
- ☐ System

-
-



Copyright © by the contributing authors. All material on this site is the property of the contributing authors.

Ideas, requests, problems regarding Wiki? Send feedback